Country Report on the Pre Test to Improve Disability Measurement Statistics

Sri Lanka 2009

(UNESCAP /WG supported)

Contents of the Report – 9 Headings

- Introduction
- Preparatory work
- Training
- Field work
- Debriefing sessions
- Data Processing
- Results
- Recommendations and conclusions
- Appendices

Why Improvement is needed for Disability Statistics Measurements to Sri Lanka

- Past censuses collected disability information only from permanent disabled persons
- Increasing aged population
- Victims of civil war
- Increasing road accidents due to new roads (HI ways)
- To construct disabled free life expectancy

Pilot testing Extended set



Cognitive testing – To check people could understand the questions Used Qnotes to enter data online

Field work - Interviewed 1000 individuals

Covered Urban , Rural and Estate sectors





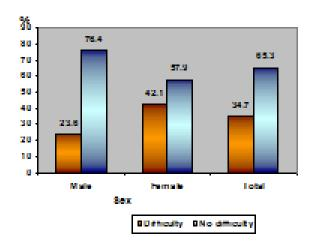
Problems

- Translation problems
- Vision: Eg. Do you have a problem in seeing, even if wearing glasses? It is better to ask do you wear glasses? Before that question.
- Unable to remember the age of on set where the difficulty occurred.
- 2 liter jar was not understood by some respondents. Better to use pot of water.
- The words anxiety and depression was not understood by respondents .
- Collecting information about the income was very difficult and some respondents could not read the card.
- The severity of the difficulty was difficult to answer for most of the time. They requested examples to explain them.

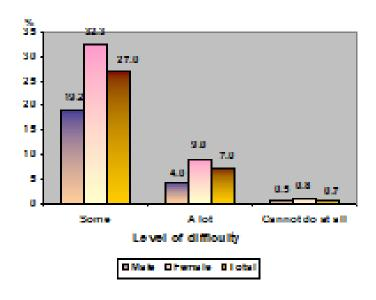
Results -% with any difficulties

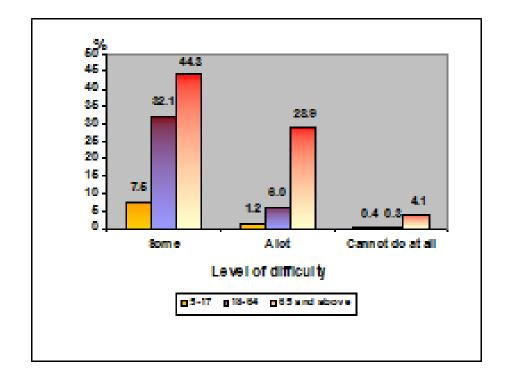
Domain	% with any difficulty
Walking	35
Pain	31
Vision	27
Remembering	23
Anxiety	21
Hearing	12
Depression	12
Fatigue	11
Upper body	11
Learning	9
Communication	5

Walking

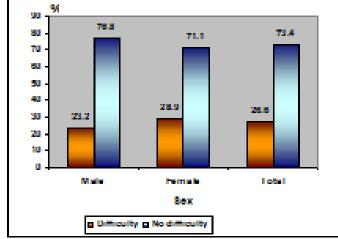


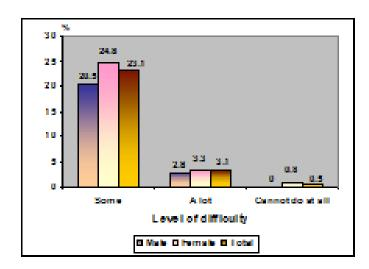
 On average, 65 percent reported as no difficulty in mobility while 35 percent reported that they have difficulty in walking.





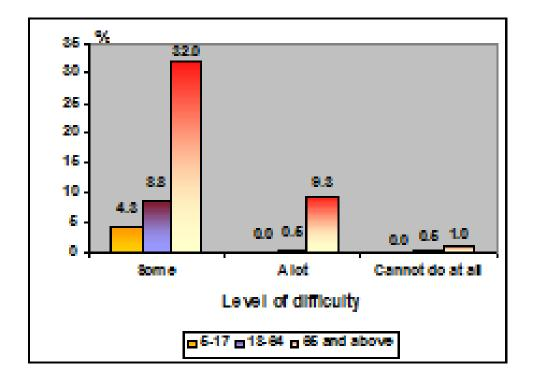
50 - 9/4 80 - 78.8 T1.1 T3.4 70 - 80 -





Vision

 On average, 73 percent reported as no difficulty in seeing while 27 percent reported that they have difficulties in seeing.



Thoughts

- Sustainability of the activity
- Importance should be recognized by leaders/ heads etc.
- Use of data by respective authorities
- Publicity for the data
- Data analysis / Definitions